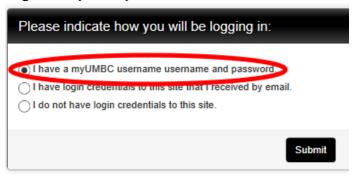
To apply to the ANCS program:

Link: https://goabroad.umbc.edu/?go=ANCS

- 1. Click "Apply Now" and confirm that you would like to create an application.
- 2. Login with your myUMBC credentials.



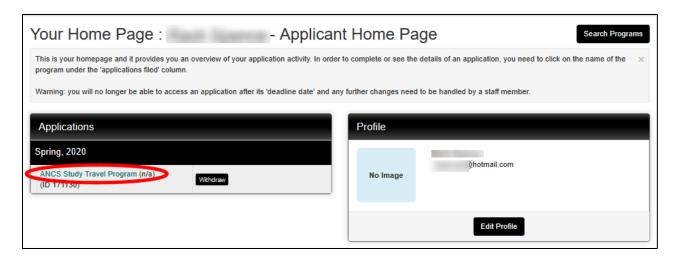
3. Once you are logged in, you will be asked to input the program itinerary. Please use the following information:

Arrival Date: 03/13/2020 **Departure Date:** 03/22/2020

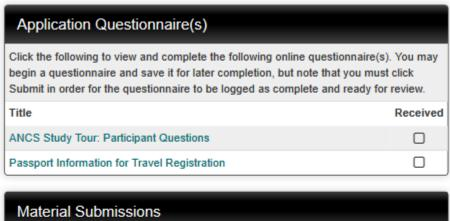
Location: Rome, Italy

Click "Add to Itinerary" and then "Apply"

4. You will then be directed to your homepage. Click the program name to enter the application.



5. Complete all the required steps in order to finish the whole application by the deadline.







6. If you can't complete all of the required steps right now and need to come back to your application at a later time, please refer to the instructions for returning to your application: https://goabroad.umbc.edu/?go=ANCSapply